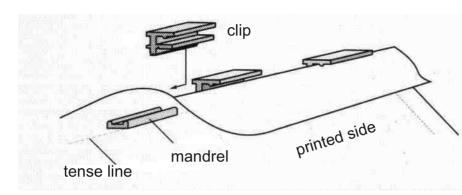
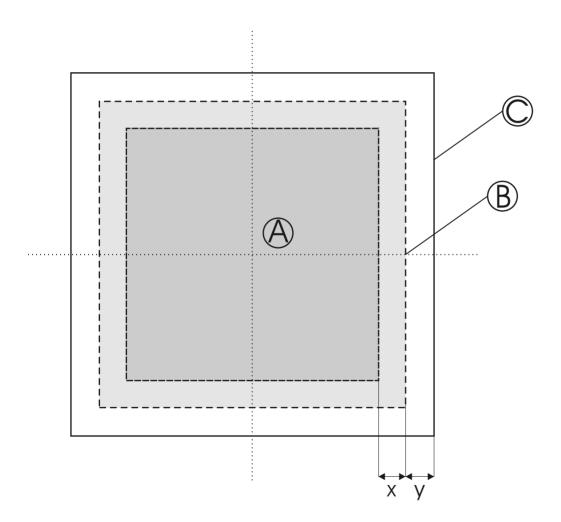
Visible area and lines for setting of clips



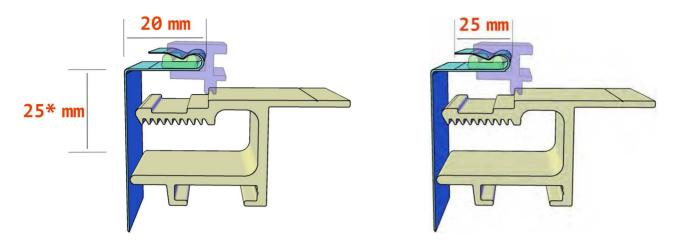
For tensioning of vinyl fabric you have to set the cuts of clips and mandrels of 4 cm, per meter you need 7 to 8 pcs.



- A Visbible area
- B Line for clips
- C Minimum of vinyl for tensioning (In order to be able to tighten the vinyl more easily we recommend an oversize of at least 10 cm all around. The edges can be cut off after tensioning.)

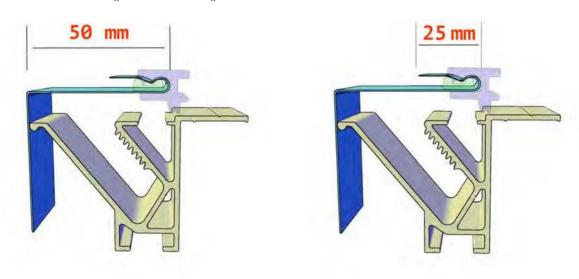


Dimensions for the frame "classic"



 $^{^{\}star}$ The visible area rresults of subtracting 25 mm from each outer edge of the fabric sheet.

Dimensions for the frame "bleed" and "bleed led"



Dimensions for the frame "ecoled"

